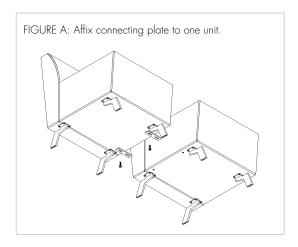
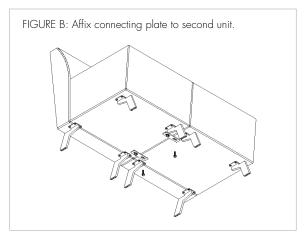


ACHELLA MODULAR GANGING BRACKET INSTALLATION

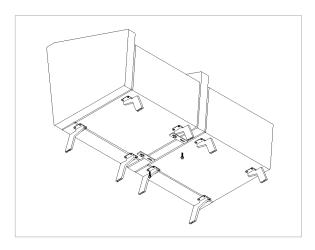
Step 1: Using the inserts on the unit as guidelines, affix the two connecting plates to one unit with one (1) 5/16-18 bolt at each plate (Figure A).*

Step 2: Align the connecting plate to the second units' inserts and secure using one (1) 5/16-18 bolt at each plate (Figure B).





*If the unit is connecting with an arm, the inserts will be located on the arm itself. See below for reference.



If you require additional assistance, please contact Arcadia Client Services at 800.585.5957.